# Landmark Image Retrieval Using Visual Synonyms

Efstratios Gavves ISLA - University of Amsterdam Science Park 107 1098 XG, Amsterdam, The Netherlands egavves@uva.nl

# ABSTRACT

In this paper, we consider the incoherence problem of the visual words in bag-of-words vocabularies. Different from existing work, which performs assignment of words based solely on closeness in descriptor space, we focus on identifying pairs of independent, distant words - the visual synonyms - that are still likely to host image patches with similar appearance. To study this problem, we focus on landmark images, where we can examine whether image geometry is an appropriate vehicle for detecting visual synonyms. We propose an algorithm for the extraction of visual synonyms in landmark images. To show the merit of visual synonyms, we perform two experiments. We examine closeness of synonyms in descriptor space and we show a first application of visual synonyms in a landmark image retrieval setting. Using visual synonyms, we perform on par with the state-of-the-art, but with six times less visual words.

# **Categories and Subject Descriptors**

I.2.10 [Vision and scene understanding]: Vision

## **General Terms**

Algorithms, Measurement, Experimentation

## Keywords

Visual words, synonyms, geometry, landmark retrieval

# 1. INTRODUCTION

The bag-of-words model is a method inspired by text retrieval, which has been applied in a variety of visual retrieval and categorization contexts [5, 6, 8, 11]. The basic idea behind the model is to view an image as a document, by treating local image descriptors as orderless words. We obtain words by clustering [4] the descriptor space, and simply assume that different clusters correspond to different visual words. In contrast to text retrieval, however, no clearly defined words exist in the visual domain. Consequently, the

Copyright 2010 ACM 978-1-60558-933-6/10/10 ...\$5.00.

Cees G.M. Snoek ISLA - University of Amsterdam Science Park 107 1098 XG, Amsterdam, The Netherlands cgmsnoek@uva.nl

most challenging part of the bag-of-words model is to acquire a meaningful vocabulary of distinctive visual words.

When we consider the typical visual words resulting from clustering in Figure 1, we observe that similar patches are not necessarily assigned to the same cluster. What is more, some clusters appear clearly incoherent. Starting from these observations, we explore in this paper whether the visual word representation in the bag of visual words model can be improved. To study the problem, we focus on landmark images [1,5] that are characterized by their constant geometry. We make a first attempt to connect different visual words, resulting from clustering, based on their geometric appearance. We call these connected words visual synonyms.

The bag-of-words method is the state-of-the-art approach in landmark image retrieval [5]. An efficient and cheap extension is "visual augmentation" [1,7]. Visual augmentation updates the query image histogram based on the query's closest neighbors histograms. For visual augmentation to be effective, the query's closest neighbor images have to be similar to the query image, therefore geometric verification is applied. In this paper we will use an approach similar to visual augmentation to examine the effect of visual synonyms in landmark image retrieval.

## 2. VISUAL SYNONYMS

We define visual synonym words as "independent visual words, which host descriptors representing image patches with similar visual appearance". Nonetheless, these words contain descriptors that correspond to image patches originating from the very same physical element.

To obtain visual synonyms we must find different visual words that are likely to host visually similar patches. We




Figure 1: a) Image patches mapped to one visual word of the bag-of-words vocabulary. Note the visual incoherence. b) Comparison between image patches from two different words. Note their perceptual similarity.

Permission to make digital or hard copies of all or part of this work for personal or classroom use is granted without fee provided that copies are not made or distributed for profit or commercial advantage and that copies bear this notice and the full citation on the first page. To copy otherwise, to republish, to post on servers or to redistribute to lists, requires prior specific permission and/or a fee.

MM'10, October 25-29, 2010, Firenze, Italy.

cannot rely on image appearance only, since it is the cause of the problem. Therefore, we need an independent information source to supply us with additional visual knowledge. For landmark images, containing pictures of the same physical locations, the use of geometry makes most sense as the scene remains largely unchanged [9].

## 2.1 Preliminaries

We first introduce some notation for the ease of explanation. Following the query-by-example paradigm, we refer to a query image of dataset I as  $I_Q$  and to the rest of the rankded images ranked as  $I_Q^j$ , where j denotes the rank of the retrieved image. We define image feature  $\xi$  as the local descriptor extracted on an interest keypoint with scale and location  $\mathcal{X}$ , mapped to a visual word  $w^r$  of the vocabulary. Consequently, the *i*-th feature of image  $I_1$  is denoted as  $\xi_{1,i} = \{w_{1,i}^r, \mathcal{X}_{1,i}\}$ . Finally, two images  $I_Q$  and  $I_Q^j$  are geometrically connected with a homography matrix  $H(I_Q, I_Q^j)$ .

## 2.2 Connecting visual words with geometry

Two images are connected with a matrix H, which is estimated using RANSAC [2]. Since RANSAC needs one to one point correspondences and given the visual features and their unique spatial locations in the two images, four possible feature pair relations exist, see also Figure 2.

Type 1 : features  $\xi$  that are mapped to the same visual words w and lie in consistent physical locations, that is

$$\xi_{1,i}, \xi_{2,j}: w_{1,i} = w_{2,j}, \mathcal{X}_{1,i} \approx H(I_1, I_2) \cdot \mathcal{X}_{2,j}.$$

Type 2: features  $\xi$  that are mapped to the same visual words w and lie in different physical locations, that is

$$\xi_{1,i}, \xi_{2,j}: w_{1,i} = w_{2,j}, \mathcal{X}_{1,i} \neq H(I_1, I_2) \cdot \mathcal{X}_{2,j}.$$

Type 3: features  $\xi$  that are mapped to different visual words w and lie in consistent physical locations, that is

$$\xi_{1,i}, \xi_{2,j}: w_{1,i} \neq w_{2,j}, \mathcal{X}_{1,i} \approx H(I_1, I_2) \cdot \mathcal{X}_{2,j}$$

Type 4 : features  $\xi$  that are mapped to different visual words w and lie in different physical locations, that is

$$\xi_{1,i}, \xi_{2,j}: w_{1,i} \neq w_{2,j}, \mathcal{X}_{1,i} \neq H(I_1, I_2) \cdot \mathcal{X}_{2,j}$$

Feature pairs of Type 1 and Type 2 are widely used in the literature as input to RANSAC [7]. Naturally, feature pairs of Type 4 make less sense, whilst feature pairs of Type 3 have been ignored in the literature. However, feature pairs of Type 3 allow us to associate independent visual words of the vocabulary, which emerge from the same physical structure. This association provides us with the opportunity to find clusters in the descriptor space that have truly similar appearance, a property which state-of-the-art landmark image retrieval and classification methods [1,5,8] fail to capture. Therefore, we focus on the pairs of visual words of the feature pairs Type 3 to study the visual word incoherence.

#### 2.3 Visual synonyms extraction

Our visual synonym extraction algorithm is a three-step procedure. We use two different distance measures: a visual similarity distance measure  $d(\cdot)$  and a geometric similarity measure  $g(\cdot)$ . For visual similarity distance measure, either cosine similarity, standard euclidean distance or histogram intersection are usually chosen. As a form of geometric similarity, typically, the number of inliers between two images




Figure 2: Four possible types of word pairs, occuring with the use of appearance and geometry. Same shape  $(\circ-\circ, \circ-\circ)$  refers to same location, whereas same color  $(\circ-\circ, \circ-\diamond)$  refers to same word.

returned from RANSAC is used [1]. We introduce a geometric threshold  $\gamma$ , which refers to the minimum number of inliers returned from RANSAC, which we use to judge whether two images are geometrically related.

Step 1: Visual ranking We rank all images in a data set according to their visual similarity with respect to a query image  $I_Q$ , using the standard bag-of-words model for modelling visual appearance. After this step, we obtain an ordered list  $\{I_Q, I_Q^j\}$ , such that:

$$d(I_Q, I_Q^j) < d(I_Q, I_Q^{j+1}), \quad j = 1, ..., |I| - 1,$$
 (1)

where |I| is the number of the images in the dataset.

Step 2.a: Geometric verification Although the top ranked retrieved images from step one have similar visual appearance in terms of their bag-of-words representation, they do not necessarily have the same small geometric distance as well:

$$d(I_Q, I_Q^j) \approx 0 \not \preccurlyeq g(I_Q, I_Q^j) > \gamma.$$
<sup>(2)</sup>

We use image geometry to filter out the inconsistent retrieval results. After the geometric verification, we consider all the retrieved images relevant with respect to the query image and suitable for visual synonym extraction. Therefore, we impose harsh geometric constraints to minimize the possibility of false geometric transformations. For computational reasons, we limit the number of geometric checks to the top M retrieved images. At the end of this step, we have per-query the assumed positive images and their geometric transformations H with respect to the query image.

**Step 2.b: Visual synonym candidate detection** For each query image, we hold a list of assumed positive images and their geometric transformation to  $I_Q$ . Based on these estimated geometric transformations, we seek for word pairs of Type 3. We do so by back-projecting the geometry transformation H between  $I_Q$  and  $I_Q^j$  and searching for pairs of words  $p_{r,t}$  belonging to feature pairs of Type 3, that is

$$p_{r,t} = \{ w_{I_Q,k}^r, w_{I_Q^j,l}^t \} : \mathcal{X}_{I_Q,k} \approx H(I_Q, I_Q^j) \cdot \mathcal{X}_{I_Q^j,l}$$
(3)

where k, l itearate over all features in  $I_Q$  and  $I_Q^j$  respectively. At the end of this step, we have a list of pairs of visual synonym candidates  $\mathcal{P} = \{p_{r,t}\}.$ 

Step 3: Visual synonym selection In the third step, we acquire the final list of visual synonyms. We calculate the occurrence frequency f of all pairs of visual synonym candidates and we rank them accordingly. We then set a

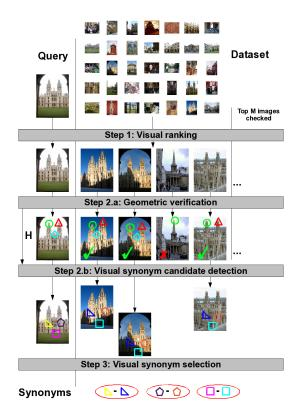


Figure 3: The 3-step algorithm for finding visual synonyms. First, we rank images according to their bag-of-words similarity with the query image. Second we select the most likely true positives based on the number of geometric inliers  $(\circ-\circ, \Delta-\Delta)$ . Then, using homography matrix H, we acquire features assigned to different clusters but residing in the same physical image location  $(\Box-\Box)$ . These are the visual synonyms candidates. After repeating the procedure for all the queries, we use a threshold to maintain frequent only visual synonym candidates.

frequency threshold  $\phi$  to drop word pairs that occur too rarely. Our final list of synonyms is composed of the pairs

$$S = \{s_{r,t}\} : f_{\{p_{r,t}\}} > \phi, \tag{4}$$

where  $s_{r,t}$  refers to the selected pair of synonym words  $w^r$ and  $w^t$ . We summarize the algorithm in Figure 3.

#### 2.4 Landmark retrieval with visual synonyms

Visual augmentation is proven to be a reliable method for successfully updating the visual appearance model of an image [1,7]. We employ a similar model for updating the image histogram representation in a query-by-example setup. The update is performed in two steps. First we find all the synonym words  $\sigma$  of the words present in query image  $I_Q$ . Then we investigate whether these synonym words  $\sigma$  appear in  $I_Q^j$ also. In the current setup we only use the closest neighbor of  $I_Q$ , that is  $I_Q^1$ . If  $I_Q^1$  contains a subset of  $\sigma$ , we obtain the histogram frequencies of those words in  $I_Q^1$  and update the histogram  $I_Q$  accordingly. Although various methods can be used for updating the histogram, we simply add the synonym word frequencies to the corresponding bins of  $I_Q$ 's histogram [1].

# 3. EXPERIMENTAL SETUP

#### **3.1 Implementation**

**Data set.** We report our experiments on the Oxford5k data set, following the evaluation protocol suggested in [5]. **Descriptors.** We describe Hessian-Affine detected keypoints with SIFT. We use a 200K vocabulary, trained on the holiday data set [3].

**Geometry estimation.** We perform the geometric verification in the top M = 30 images. Very harsh RANSAC geometric constraints are imposed, requiring minimum  $\gamma = 40$  inliers for accepting images  $I_1, I_2$  as a positive match (threshold empirically found, data not shown). The maximum distance error for RANSAC is taken  $\delta = 0.001$  and the approximation error  $\epsilon = \delta/10$ . In addition, we perform a spatial distribution inconsistency check [10].

## 3.2 Experiments

To assure that visual synonyms are not just the closest word pairs in descriptor space, we question in experiment 1:

• Experiment 1: How close are visual synonyms in descriptor space?

This experiment operates in the feature space, which in our case is the 128-*D* SIFT space. To answer this question, we calculate the distances between two synonym words  $w^r, w^t$  and between the synonym words separately and the rest of the words of the vocabulary  $w^j, j \neq r, t$ . Since we have a vector space and we want to simply calculate vector distances, we use cosine similarity distance, that is  $c(w^r, w^t) = \frac{\sum_i x_i^r \cdot x_i^t}{|x^r| \cdot |x^t|}$ , where  $x_i^r$  is the *i*-th coordinate of the feature vector of  $w^r$ .

In our second experiment we study the utility of visual synonyms for retrieval.

#### • Experiment 2: Landmark image retrieval using visual synonyms

We use visual synonyms in a visual augmentation framework, in order to enhance image representation. Our evaluation criterion for this retrieval experiment is the average precision score, which combines precision and recall into a single performance value.

#### 4. **RESULTS**

#### 4.1 Experiment 1: How close?

We show the results of experiment 1 in Figure 4. From the variety in words distance ranking, we conclude that visual synonyms are scattered throughout descriptor space. While some synonyms are relatively close neighbors indeed, the majority of word pairs tends to be distant from each other. The results confirm that geometry links visual words that might indeed be far away in the descriptor space, no matter their common origins from the same physical elements in the 3D scenes.

## 4.2 Experiment 2: Landmark image retrieval

We show the results of experiment 2 in Figure 5. We consider as a baseline the standard bag-of-words model using a visual vocabulary of size 200K. Conform expectation, augmented retrieval using visual synonyms improves upon

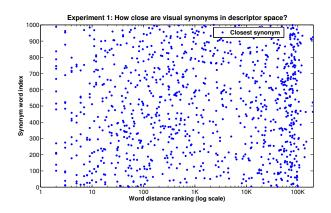


Figure 4: Results from experiment 1. In the y axis we place the first 1000 visual synonym words. In the x axis we plot the proximity ranking of the closest synonym word. The closer two visual synonym words are the more left the  $(\cdot)$  lies. Some visual synonyms are close in descriptor space, however the majority is distant (notice the log scale).

the baseline. We obtain a MAP of 0.330 where the baseline achieves 0.305. When we compare augmented retrieval using visual synonyms with the state-of-the-art approach using complete vocabulary augmentation, we obtain a similar performance in terms of MAP (0.330 vs 0.325), yet we use on average 6 times less words. To be precise, we observe on average  $\sim 4250$  words in an image, all used during the full visual augmentation. On the contrary we observe on average only  $\sim$ 700 of visual synonym words. The marginally better results, combined with the decreased number of words used, hint that meaningful words inside images were detected. An interesting case is the *Pitt rivers* scene, where complete visual augmentation performs best. As shown in Figure 6, for 3 out of 5 queries, amongst the retrieved results an image occurs with a signpost partly occluding the landmark. Occlusion affects more visual synonyms, since half of the potential synonyms hidden behind the signpost are missed. Nevertheless, we expect that visual synonyms can be further adapted and used to treat the occlusion element not as hindrance but as an appearance variation of the scene.

# 5. CONCLUSIONS

In this paper we have introduced the notion of visual synonyms, which are independent visual words that nonetheless have similar appearance. In order to detect them, we exploited the unchanged geometry of landmark images. We tested visual synonyms with respect to their closeness in the descriptor space. They have proven not to be simply the closest clusters, although they have similar appearance. Furthermore, visual synonyms have proven to achieve stateof-the-art performance in the bag-of-words retrieval pipeline, whilst using six times fewer visual words for augmenting query image histogram, as compared to complete visual augmentation.

## 6. **REFERENCES**

 O. Chum, J. Philbin, J. Sivic, M. Isard, and A. Zisserman. Total recall: Automatic query

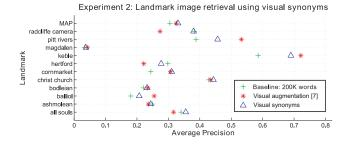


Figure 5: Results from experiment 2. Landmark image retrieval using visual synonyms outperforms the baseline and is competitive with visual augmentation. Yet, visual synonyms need six times less words to achieve this results.




Figure 6: Occlusions of the landmark scene cause more problems to visual synonyms than visual augmentation.

expansion with a generative feature model for object retrieval. In ICCV, 2007.

- [2] R. Hartley and A. Zisserman. Multiple View Geometry in Computer Vision. Cambridge University Press, 2004.
- [3] H. Jegou, M. Douze, and C. Schmid. Hamming embedding and weak geometric consistency for large scale image search. In *ECCV*, 2008.
- [4] D. Nister and H. Stewenius. Scalable recognition with a vocabulary tree. In CVPR, 2006.
- [5] J. Philbin, O. Chum, M. Isard, J. Sivic, and A. Zisserman. Object retrieval with large vocabularies and fast spatial matching. In *CVPR*, 2007.
- [6] J. Sivic and A. Zisserman. Video google: A text retrieval approach to object matching in videos. In *ICCV*, 2003.
- [7] P. Turcot and D. G. Lowe. Better matching with fewer features: The selection of useful features in large database recognition problems. In *ICCV*, 2009.
- [8] J. R. R. Uijlings, A. W. M. Smeulders, and R. J. H. Scha. What is the spatial extent of an object? In *CVPR*, 2009.
- [9] S. A. Winder and M. Brown. Learning local image descriptors. In CVPR, 2007.
- [10] Z. Wu, Q. Ke, M. Isard, and J. Sun. Bundling features for large scale partial-duplicate web image search. In *CVPR*, 2009.
- [11] S. Zhang, Q. Tian, G. Hua, Q. Huang, and S. Li. Descriptive visual words and visual phrases for image applications. In *MM*, 2009.